



Look Book Behavioral Health Collection



### Improving Lives by Design

Because it isn't just medicine that makes you feel better. We believe a better environment can make all the difference for patients, visitors, and care providers. That's why our innovative Behavioral Health products offer both comfort and durability for high-use settings – and set a new standard for the healthcare experience.



### **Table of contents**

Multi-Use	Lounge	Casegoods
Seating	Seating	48 – Flo
04 – Accent	28 – Attessa	52 – Fortress
06 – Jax	30 – Attessa Jr.	50 – Frontier 46 – Lotus
24 — Kiwi	16 – Cassia	
	10 - Cassia	
08 – Legend	22 - Clover	
14 – Vista II	12 – Jensen	
36 – Flo	10 – Onward	
50 – Frontier	26 – Rosetta	
	18 – Valet	

20 – Verity

Bench Seating	Tables
32 – Onward	36 – Flo
34 – Porto	42 – Iris
	38 – Pavilion
	44 – Pier

40 – Resilia

### Accent

### Accent

Accent specializes in versatility, with its wide range of applications, and choice of three seat widths.








### Jax

Offered with or without arms, and featuring a single contoured seat and back, Jax chairs are strong, comfortable and easy to clean. Also, the choice of two seat widths makes the collection versatile enough to be used in many applications.






Legend

### Legend

Legend provides durability, enhanced safety and an attractive aesthetic. Available in a choice of three seat widths and with coordinating occasional tables.





## Onvard

### Onward

Onward Lounge offers a simplistic transitional design that conceals a robust steel internal structure that adds weight and durability. Available with optional 3-Way CLEAN-SWEEP<sup>™</sup> around the seat cushion.





### Jensen

### Jensen

Built to last: Durable and safe for high-use environments, Jensen for Behavioral Health blends stylish design with the strength of metal – while maximizing comfort and cleanability.







### Vista II

It's the cleanable, attractive Vista II for Behavioral Health environments, with features to enhance durability and safety.





## Cassia

### Cassia

Cassia synthesizes form and function, meeting the Behavioral Health requirements of durability, comfort and safety, in an inviting, contemporary design.







### Valet

Valet offers a new standard in Behavioral Health lounge seating, with its attractive, modern aesthetics and thoughtfully designed safety features.





# Verity

### Verity

The Verity Lounge Collection for Behavioral Health offers a soft, home-like aesthetic with unexpected durability that withstands high-use environments. The attractive and comfortable collection, which features rounded edges and many options to modify, is ideal for areas that invite users to lounge for extended periods of time.








### Clover

With beautiful curves and modern styling, the Clover Lounge Collection offers seating support that encourages relaxation and comfort for today's supervised Behavioral Healthcare environments.







### Kiwi

A fun mixture of chair and bean bag, Kiwi is a great option for group spaces and lounge areas in Behavioral Health environments.







### Rosetta

The stylish and comfortable Rosetta modular seating features a durable plinth base for Behavioral Health. The collection also includes coordinating tables for increased versatility.





### Attesse

### Attessa

Attessa modular seating for Behavioral Health is designed to suit a wide range of spaces. While the first impression is one of style and comfort, Attessa is designed to serve critical environments that require a higher level of durability and safety.







### Attessa Jr.

Attessa Jr. is designed for children and offers flexibility to suit any Behavioral Health pediatric space. The child-friendly modular components of Attessa Jr. are built with durability and safety as a top priority.







### Onward

Onward benches are available in several sizes, all designed to coordinate with Onward Lounge Seating to create safe and attractive Behavioral Health spaces.








### Porto

Porto benches are built to the highest standard of quality and offer a contemporary style in a choice of 2-seat or 3-seat configurations with solid surface and power/USB options.









### Flo

Comfort meets durability when dining with our Flo Chair and Table Series for Behavioral Health. Offering beautiful organic lines and a soothing color palette, Flo provides a calming aesthetic that invites users to relax while dining safely in an intensive use space.





# Pavilon

### Pavilion

Featuring a unique tapered base design, our Pavilion drum tables offer endless options to customize, with several highly durable Corian® solid surface and Marmoleum finishes to choose from. With its built-to-last features, Pavilion is an ideal selection for use in Behavioral health environments.







Nightingale Awards



### Resilia

Resilia Drum Table brings style and warmth to Behavioral Health facilities, and features a Marmoleum™ surface that is highly durable, easy-to-clean and not susceptible to chipping or cracking.







## Iris

Versatile and sleek, Iris pairs durability with understated modern elegance to complement a variety of Behavioral Health seating applications.








## Pier

Sleek, yet sturdy. Pier Tables are built for high-use Behavioral Health environments, with heavy-duty tops and adjustable-glide post legs that withstand wear and stabilize against tipping.









## Lotus

Made from recycled material, this collection includes highly durable beds, desks, tables and shelves in a wood grain inspired finish. The double-wall bed construction, proprietary joinery system, and ligature-resistant features are intentionally designed for Behavioral Health spaces.







# Flo

Flo is a rotationally-molded casegoods collection for Behavioral Health environments. Consisting of a bed, bedside, and shelving, all units are constructed with high impact polyethylene, continuously molded for maximum durability.









#### Frontier

Frontier is a rotationally-molded collection for Mental & Behavioral Health consisting of a bed, bedside cabinet, desk, shelving and chair. All coordinating units are constructed with high impact polyethylene, continuously molded for maximum durability.








#### Fortress

Fortress case goods are designed to bring a residential-style warmth to Behavioral Health facilities, while ensuring a high level of durability and considering for the safety and well-being of patients and staff.











UPDATED MARCH 2024



Head Office 45 Goodrich Drive, Kitchener ON, N2C 0B8 T +1 877 395 2623 F +1 877 395 6270 E sales@stancehealthcare.com For full product offering, visit our website: **stancebh.com** 

